Name				In	dex Nun	nber/		
232/3				Ca	ndidate	's Signature		
PHYSICS PRACTICAL				Da	ate	You are an yeard with the follow		
Paper 3 Oct./Nov. 2012								
$2\frac{1}{2}$ hours						a light source.		
The state of the s						- Screen II.		
(See 2)								
						agrice manage -		
2000						English of contrage.		
THE KENYA NATION Kenya Certificate of Sec				DUNCIL				
PHYSICS		222/2	Dl.	D2	*			
Paper 3 2			Physics 9	<u>- P3</u> 3.00 am - 1	0 30 am			
				1st Session				
Instructions to candida	tes	d' tivic h	4 (44)	n saule	They ?			
the whole paper care (e) Marks are given for and the use made of the Candidates are advised (g) Non-programmable (h) This paper consists of the Candidates are advised (h) This paper consists of the Candidates are advised (h) This paper consists of the Candidates (h) This paper consists (h) This pap	spend the efully befo a clear rec ehem. ed to reco silent elec of 9 printe heck the q	first 15 m are comme cord of the ard their o ctronic ca ed pages. question p	inutes of encing year observe bservatileulator	f the $2\frac{1}{2}$ our work ations acons as so so may be	hours all tually mo ton as the used.	lowed for this paper reading ade, their suitability, accuracy		
	4		0	r's Use (nlv			
Question 1		Olie letts A	Audithe	a s ese c		(b) Switch on the lam		
	ь	c	е	f	g	(SO) SYNSOTO SOL TO		
Maximum Score	1	1	7	3	8	Total		
Candidate's Score					.ao			
Question 2								
Standard news	ь	С	d	е	f	(d) minumpanana		
Maximum Score	4	1	7	5	3	Total		
Candidate's Score					(371)			
6) 2012 THI	E KENYA N	<i>IATIONA</i>	L EXAMI	NATIONS	Grand Total COUNCIL		

Kenya Certificate of Secondary Education, 2012
PHYSICS
Paper 3

912030

220020003

Turn over

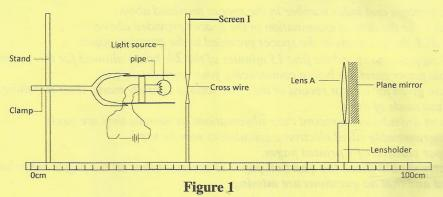
Question 1

You are provided with the following:

- two biconvex lenses labelled A and B.
- a light source.
- Screen I with a hole and cross wires at its centre.
- Screen II.
- a metre rule.
- a plane mirror.
- a piece of cellotape.
- two lens holders.
- a stand, boss and clamp.

Proceed as follows:

(a) Mount lens A on the lens holder. Fix the plane mirror at the back of the lens using the cellotape provided. Use the stand to hold the light source in line with the crosswires on screen I and lens A with the plane mirror as shown in **figure 1**.



(b) Switch on the lamp. Adjust the position of the lens with the mirror until a sharp image of the crosswires is formed on screen I beside the crosswires. Measure the distance l_1 between the screen and lens A.

$$l_1 = \dots$$
 cm. (1 mark)

(c) Replace lens A with lens B. Fix the plane mirror at the back of lens B. Repeat the procedure in (b) above. Measure the distance l_2 between the screen and lens B.

$$l_2 = \dots$$
 cm. (1 mark)

© 2012 THE KENYA NATIONAL EXAMINATIONS COUNCIL
Kenya Certificate of Secondary Education, 2012
PHYSICS
Page 2

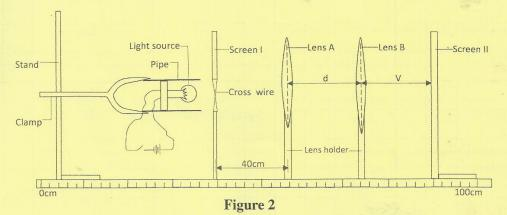
Paper 3

912030

220020008

(d) Remove the mirror from the lens holder.

Arrange the light source, Screen I (with crosswires), lens A, lens B and screen II in line as shown in **figure 2**.



(e) Set the distance between Screen I and lens A to be 40 cm. Ensure that this distance is maintained throughout the rest of the experiment.

Set the distance d between lens A and lens B to be 65 cm. Adjust the position of screen II to obtain a sharp image of the cross wires on it. Measure the distance v between lens B and screen II.

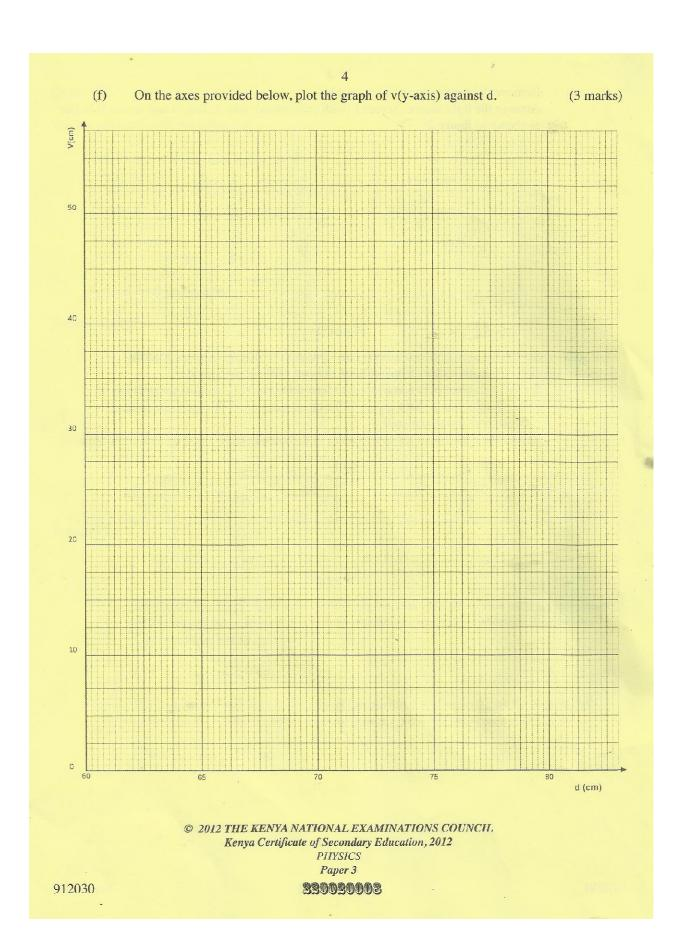
Repeat the experiment for other values of d shown in table 1 and complete the table.

Table 1

d(cm)	65	67	69	71	73	77	80
v(cm)					- T		

(7 marks)

© 2012 THE KENYA NATIONAL EXAMINATIONS COUNCIL Kenya Certificate of Secondary Education, 2012 PHYSICS Paper 3



(g)	(i)	From the graph, at d = 70 cm, determine:	10
		I. the value of v. (1 mag)	urk)
		Described ships d∗w shedris	
		a 50 \Ozermiometer	
		II. the slope S of the graph. (3 mar	rks)
		▶	
		to the second of	101
	(ii)	Given that $K = \frac{-225}{(d-55)^2}$	
		determine the value of K. (2 mar	rks)
			•••••
	(iii)	Determine the value of m given that $m = \frac{S}{K}$ (2 ma	rks)
		and the second s	
		normalis — endinga determination (
e Al Jesiso	prince	Commence of the commence of th	•••••

© 2012 THE KENYA NATIONAL EXAMINATIONS COUNCIL. Kenya Certificate of Secondary Education, 2012 PHYSICS Paper 3

912030

220020003

Turn over

Question 2

You are provided with the following:

- a voltmeter
- a diode with ends labelled B and C
- a 1 kΩ resistor
- a 50 Ω potentiometer
- 3 dry cells and a cell holder
- a switch
- 8 connecting wires (at least 4 with crocodile clips)

Proceed as follows:

(a) Set up the circuit as shown in figure 3.

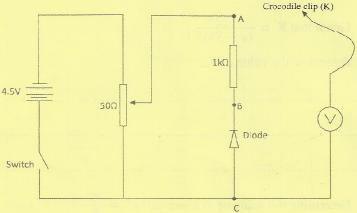


Figure 3

(b) (i) Connect the crocodile clip K to point A. Adjust the potentiometer by turning the knob until the voltmeter reading is maximum.

Maximum voltmeter reading =volts.

(1 mar

(ii) Without adjusting the potentiometer, disconnect the crocodile clip K from point A and connect it to point B. Record the voltmeter reading.

Voltmeter reading =volts.

(1 mar

© 2012 THE KENYA NATIONAL EXAMINATIONS COUNCIL
Kenya Certificate of Secondary Education, 2012
PHYSICS
Puper 3

912030

220020003

	(iii) Explain why the voltmeter reading in b(i) is different from that in b(ii). (2 marks)
(c)	Disconnect the crocodile clip K from point B and connect it to point A. Adjust the potentiometer so that the voltmeter reading V_A is 1.0 V. Disconnect the crocodile clip K from A and connect it to point B. Record the voltmeter reading V_B .
	$V_{\rm B} = \dots volts.$ (1 mark)
(d)	By adjusting the potentiometer to obtain other values of V_A (when K is at Λ) shown in table 2 , repeat the procedure in (c) to obtain the corresponding values of V_B (when K is at B) and complete the table. (7 marks)

Table 2

$V_{A}(V)$	V _B (V)	$I = \left(\frac{V_A - V_B}{1000}\right)(A)$
1.5		
2.0		là tra
2.5		
3.0		
3.5	4	
4.0		•

© 2012 THE KENYA NATIONAL EXAMINATIONS COUNCIL Kenya Certificate of Secondary Education, 2012 PHYSICS Paper 3

912030

220020003

Turn over

On the grid provided, plot a graph of I (y-axis) against V_B. (e) (5 marks) © 2012 THE KENYA NATIONAL EXAMINATIONS COUNCIL Kenya Certificate of Secondary Education, 2012 PHYSICS Paper 3 912030 220020003

) Use th	9 graph to determine the resistance of the diode when the current is 0.45 mA.	
	or part of the transfer of the diode when the current is 0.45 min.	(3 mark
********		•••••
		·····
	THIS IS THE LAST PRINTED PAGE	
		¥
	© 2012 THE KENYA NATIONAL EXAMINATIONS COUNCIL Kenya Certificate of Secondary Education, 2012 PHYSICS	
	Paper 3	
2030	220020003	